

Where is Rectal Cancer Treatment Going?

Manoj J. Raval Surgical Oncology Network Fall Update October 14, 2017


stpauls

Rectal Cancer Management 2017



⇔srpaul's

Rectal Cancer – A Brief History



Excise the rectum

- Pre-TME era
- Blunt dissection
 - Crude surgery
 - Local recurrence >50%!




Rectal Cancer – A Brief History

3

Total
mesorectal
excision

⇔s⊤pauľs





THE UNIVERSITY OF BRITISH COLUMBIA

Network

Rectal Cancer – A Brief History



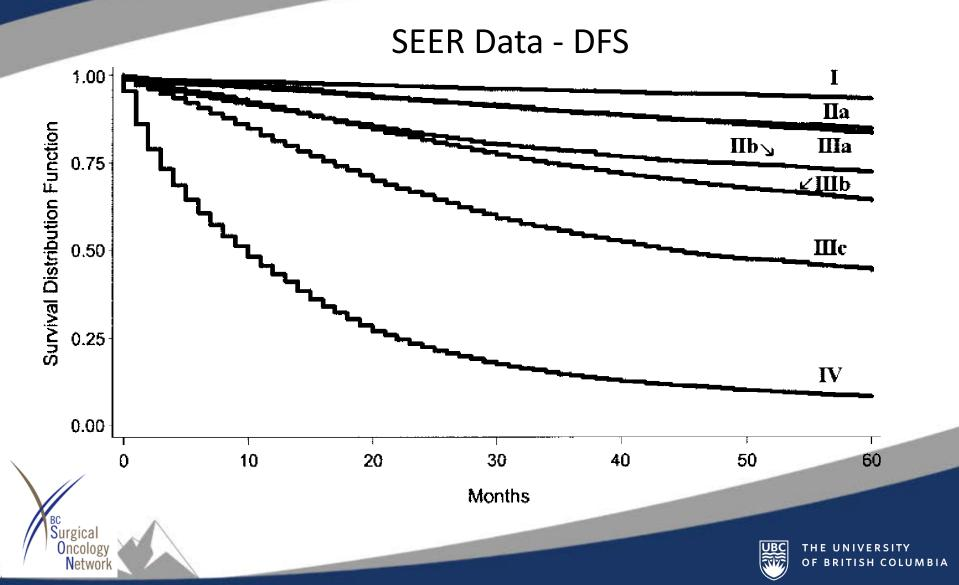
Rectal Cancer Management

Landmark papers in 1980s-2000s



Results

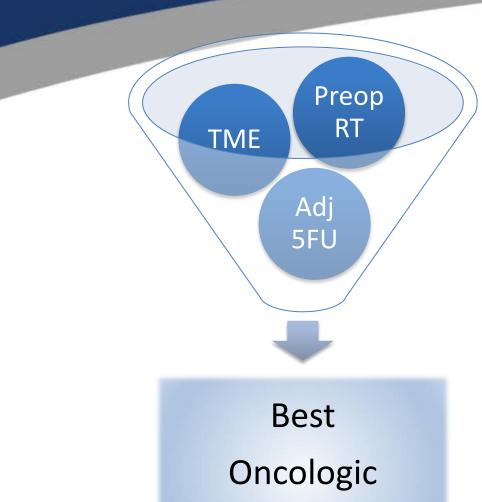





Standard of Care

BC Surgical Oncology

Network



Compare all other options to this standard





Problems with Standard of Care

- TME Surgery, Radiation and Chemo can have **negative** consequences
 - Mortality
 - Complications & adverse effects
 - Function
 - GI, GU, general
 - Cosmesis

BC Surgical Oncology Networl Best Oncologic Outcomes Toxicity of Standard of Care



STPauls

Options...quandaries...quagmires

- Eliminate RT?
- More RT?
- Different RT?
- More selective RT?
- TEM instead of TME?
- Wait longer after RT for surgery?
- No surgery at all?

- More upfront chemo?
- RT then chemo then surgery?
- Decide on surgery depending on response to RT?
- Compare any new options with standard of care



⇔srpaul's

So Where Do We Go From Here?





THE UNIVERSITY OF BRITISH COLUMBIA

Collaborative Rectal Cancer Care



A QUALITY PROGRAM of the AMERICAN COLLEGE OF SURGEONS



2017 EDITION



100+years

MERICAN COLLEGE OF SURGEONS nspiring Quality: Highest Standards, Better Outcomes

UUCOIO8A Network



Chapter 3:
Quality Improvement

Standard 1.1:	Commission on Cancer Accreditation
Standard 1.2:	Rectal Cancer Multidisciplinary Care
Standard 1.3:	Rectal Cancer Multidisciplinary Team Attendance
Standard 1.4:	Rectal Cancer Multidisciplinary Team Meetings
Standard 1.5:	Rectal Cancer Program Director
Standard 1.6:	Rectal Cancer Program Coordinator
Standard 1.7:	Rectal Cancer Program Education*

Standard 2.1: Review of Diagnostic Pathology

Standard 2.2: Staging before Definitive Treatment

Chapter 2: **Clinical Services**

Chapter 1:

Program

Management

Standard 2.3:	Standardized Staging Reporting for Magnetic Resonance Imaging Results
Standard 2.4:	Carcinoembryonic Antigen Level
Standard 2.5:	Rectal Cancer Multidisciplinary Team Treatment Planning Discussion
Standard 2.6:	Treatment Evaluation and Recommendation Summary
Standard 2.7:	Definitive Treatment Timing
Standard 2.8:	Surgical Resection and Standardized Operative Reporting
Standard 2.9:	Pathology Reports after Surgical Resection
Standard 2.10:	Photographs of Surgical Specimens
Standard 2.11:	Multidisciplinary Team Treatment Outcome Discussion
Standard 2.12:	Treatment Outcome Discussion Summary
Standard 2.13:	Adjuvant Therapy after Surgical Resection

Standard 3.1: Rapid Quality Reporting System* Standard 3.2: Accountability and Quality Improvement Measures*



So Where Do We Go From Here?



Oncology

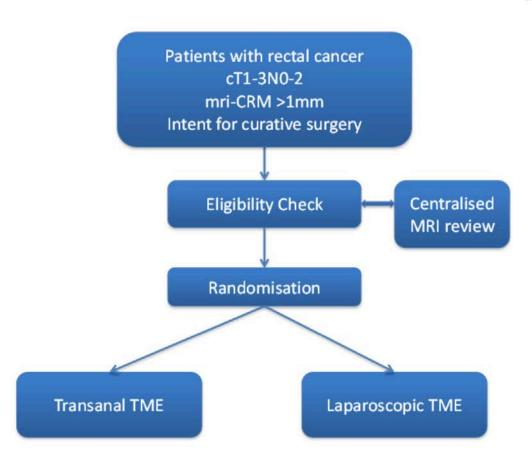
Network

 Long term cancer remission

- Minimal morbidity
- Best QOL
- Least impact on function
- Responsible intro of novel techniques and regimens



COLOR III Trial – MIS vs TaTME



Primary Outcome; pCRM



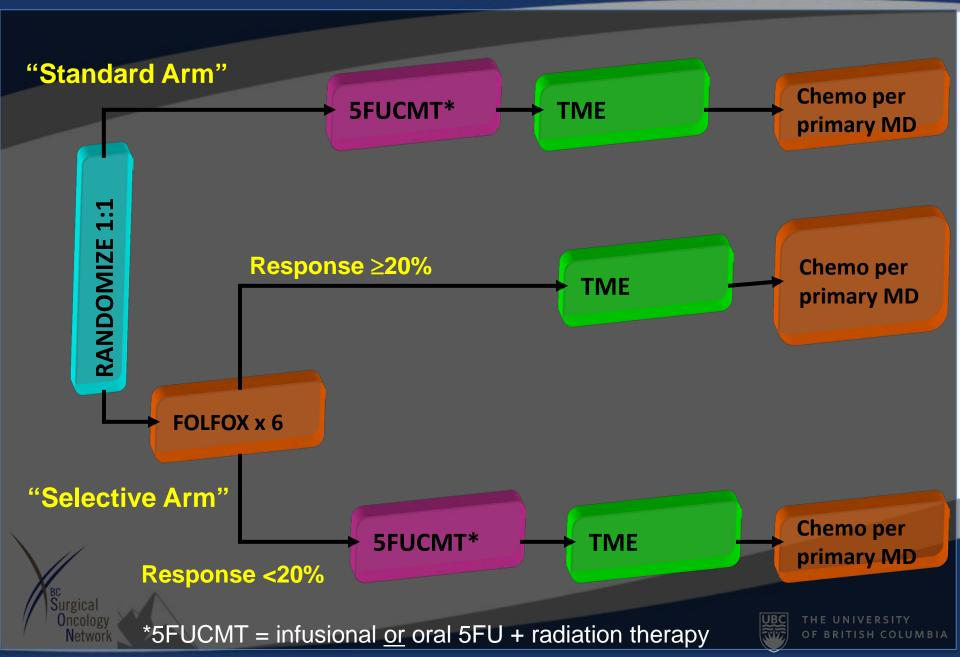
Secondary Outcomes;

quality of specimen, morbidity & mortality, LR, DFS, OS, sphincter saving procedures, functional outcome, HrQoL

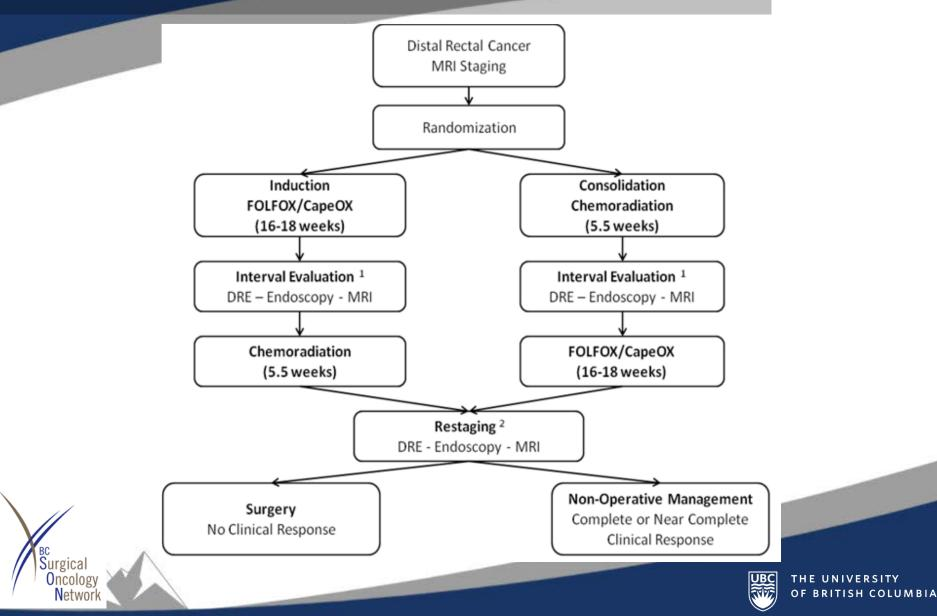


THE UNIVERSITY OF BRITISH COLUMBIA

PROSPECT Trial

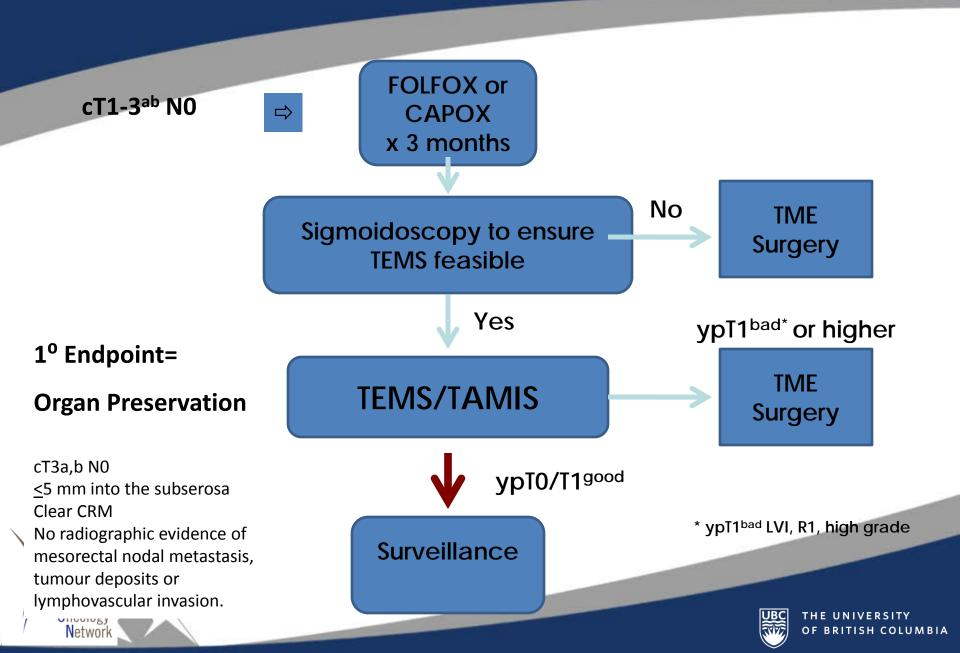


Chemotherapy and Chemoradiation Followed by Surgery or Non-Operative Management (MSKCC)



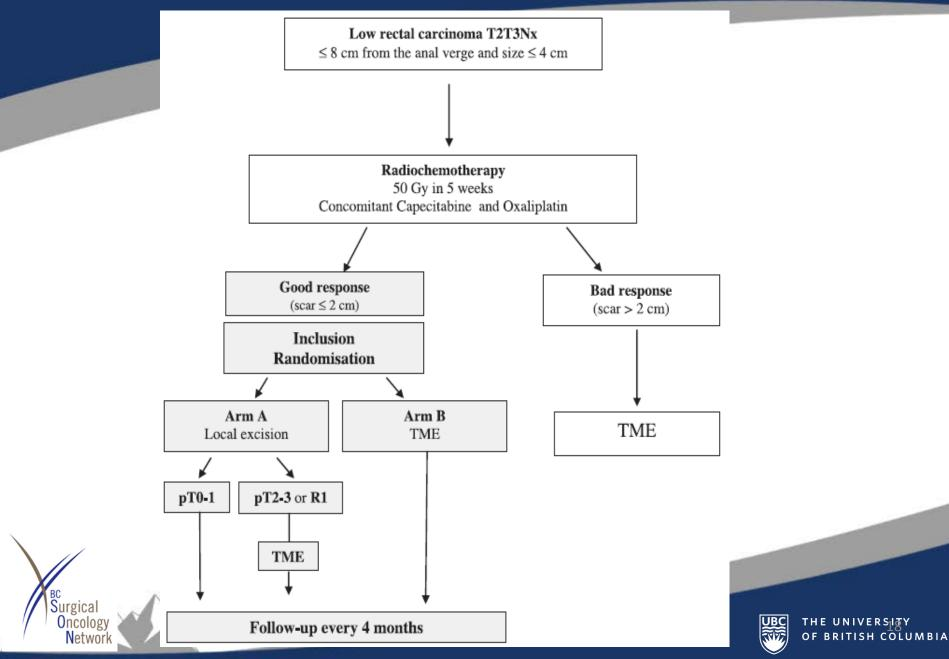
NeoTEMS





GRECCAR-2



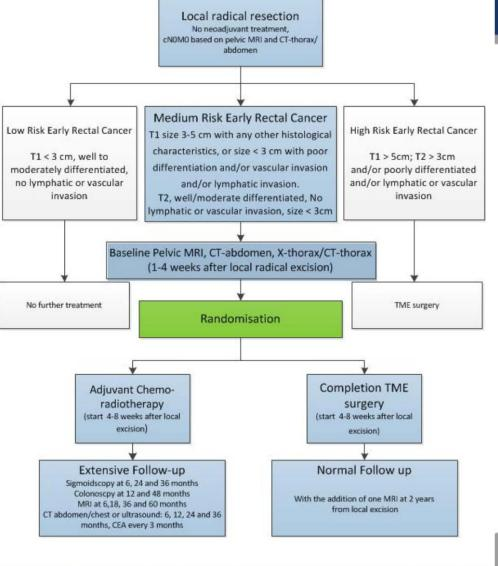


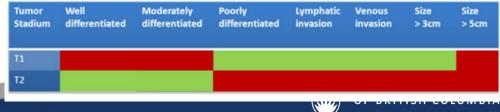
TESAR Trial

BC Surgical Oncology Network <u>A crnaule</u>


TRIAL

Rectal preserving <u>t</u>reatment for <u>e</u>arly rectal cancer. A multicentred randomised trial of radical <u>surgery versus <u>a</u>djuvant chemo<u>r</u>adiotherapy after local excision for early rectal cancer.</u>





The Future of Rectal Cancer Care







⇔srpauls



THE GRAND UNIFIED THEORY

Randell L. Mills

John J. Farrell

E

M

G





THE UNIVERSITY OF BRITISH COLUMBIA



EXCISION OF RECTUM.

This takes place a week to ten days later.

Oncology

Network







THE UNIVERSITY OF BRITISH COLUMBIA



mraval@providencehealth.bc.ca 778-558-8415 @dr_manoj_raval

UBC REAL

THE UNIVERSITY OF BRITISH COLUMBIA

⇔srpaul's

